

Unit 6 Set 2, books 1-6



Practise these sounds	Practise reading these words
o(long o) h H	fill fills let sheet shut mud shuts sand shell sell fish nat
	then <u>Tricky Words</u> he ro the 2

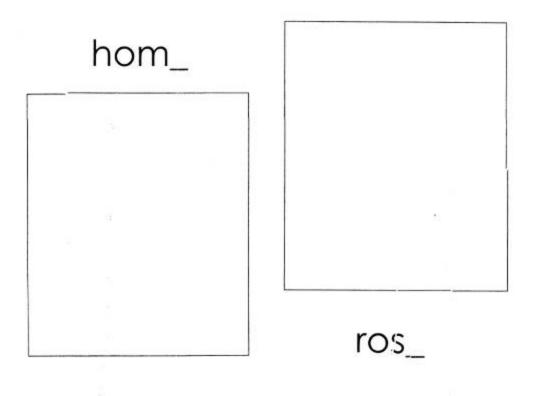


"Magic e" in the reading game


Makes the vowel say it's name.


Fill in the "magic e" to make a word,

Then draw a picture to go with your word.




O_____ Circle the picture if you can hear the long o sound when your teacher says the word.






Put a box around the pictures and words which have "magic e" in them.



Draw lines to join the picture to the sound it begins with.

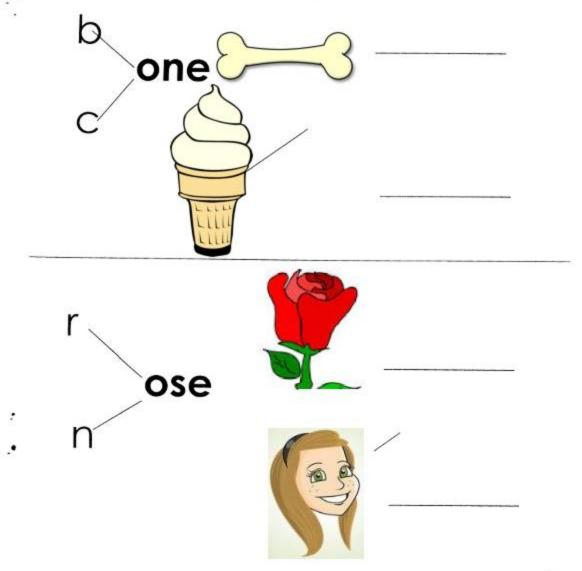



7

۰.


Add a new beginning sound to these word families to make new words.

Colour the pictures.

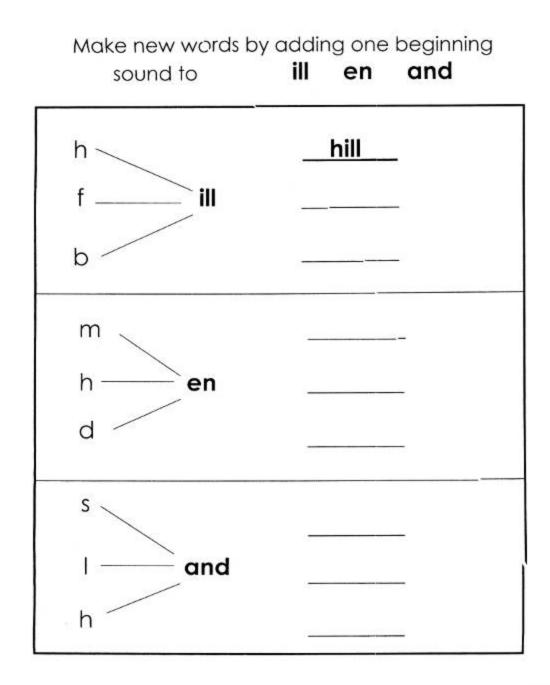




look	cover	write	0	try' again
fill				*******
let				
shut				
mud				
sand				
sell				
then				




Draw lines to match the balloons to the teddy bears.



Colour the smiley face when you have read these sentences.


)
)
)
)
)
)

Unit 7 Set 2, books 7-11



Practise reading these words

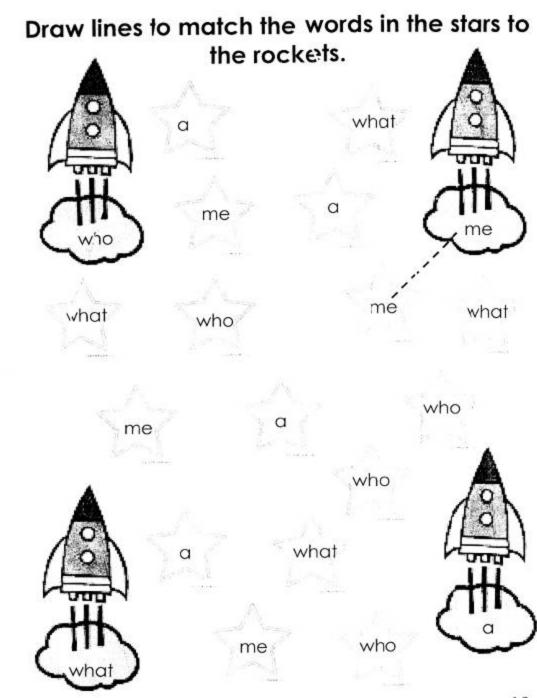
set
nut
rat
sets
win
fan
fans



Mar Mit Ann Sis

Write either the common letter or the capital letter that is missing in these pairs.

Н	е		R	
		(55%) (55%) (55%) (55%)		
W	Α		У	
Μ	f		Ν	
S	L		ď	



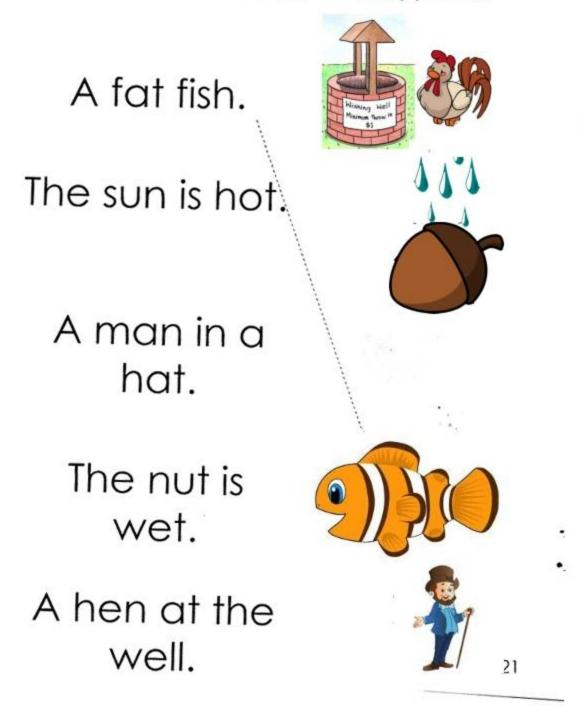
Circle the correct sentence and colour the pictures.




Draw a picture of something beginning with the sounds in the boxes.

h	d
 f	У
е	i
sh	n

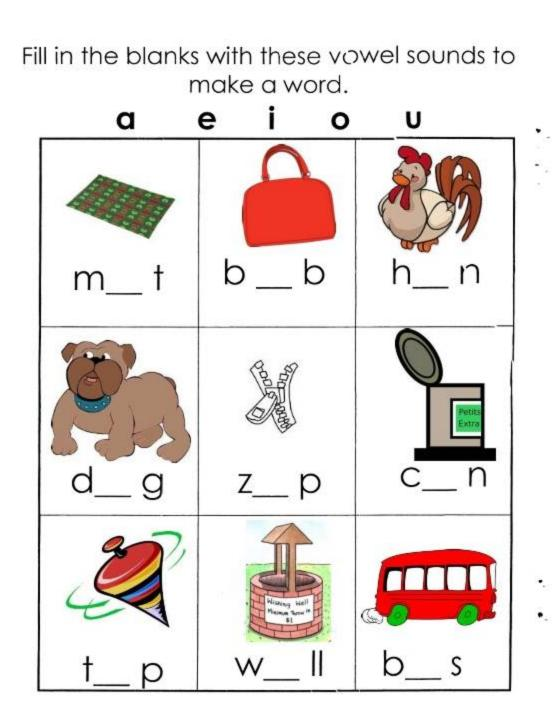
Join each sentence to the matching picture.






Practise your handwriting.


h h



Write the words under the matching picture.



read	cover	write	(° °)	Try again
win				
fan				
nut				
them				
wet				
feel				25



Colour the smiley face when you have read these sentences.

"Sell that bus!" said Ben.
 The bee fell, but not the ant.
 This bed has no sheet on it.
 Then the ants hid the bell.
 Yes, Bill had to run!



Find and circle the hidden sounds in this picture.




How many...

h


0

63


b




Fill in the missing sounds to complete each word.



Write the words in the box underneath the sound that they start with.



Write the names of your book friends underneath their pictures.




Bill Ben Sam Mit Nat Ann

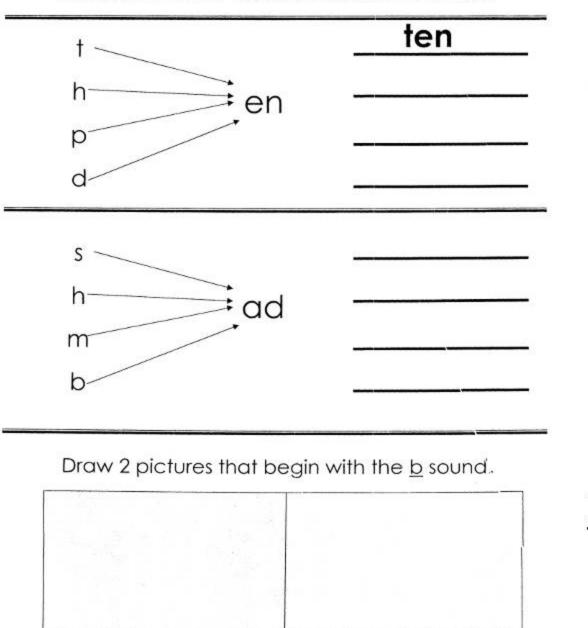
Circle the sentence that best describes each picture.

The fish had a bell. We did not hit the ants. The fun fish fell. Ben sat on the bell. Sam has the fun fish. Ben the ant had fun with them. Mat has a bell.	The bus had a bell.	The second s	
 the ants. The fun fish fell. Ben sat on the bell. Sam has the fun fish. Ben the ant had fun with them. 	CTTAL COLOR CONTRACTOR CONTR		
Ben sat on the bell. Sam has the fun fish. Ben the ant had fun with them.	and the second sec		
bell. Sam has the fun fish. Ben the ant had fun with them.	The fun fish fell.		
fish. Ben the ant had fun with them.		Accession of the second se	
fun with them.	A CARLES AND A CARD AND A CARD AND A CARD A		
Mat has a bell.	a like a second s	Some will be at	
A Second S	Mat has a bell.	and the second sec	


Choose the word from the box that best completes the sentence.



Practise these word families. Add different beginning sounds and write the new words on the lines.



Circle and, colour in the picture in each box that begins with the <u>f</u> sound.



words. Practise reading these new

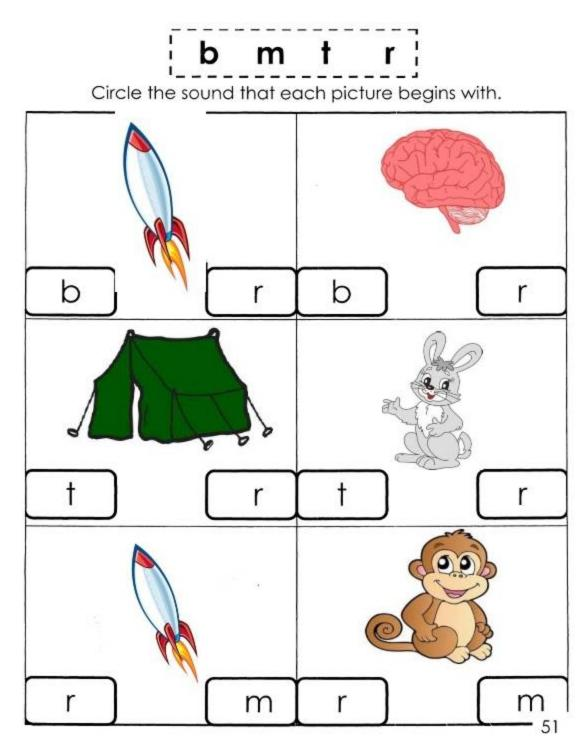
Bill	əəq	snq
uəg	pəq	раq
aut	piy	ants

Unit 10 Set 2, books 22-27



Colour the smiley face when you have read these sentences.

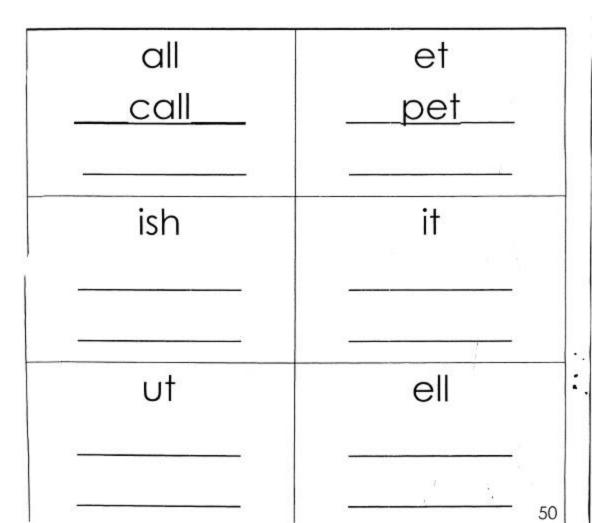
1. All the men will fish!	\odot
2. Mat and Mit see him, also.	\odot
3. Set all the bad nuts in this.	\odot
4. Bat the ball into the net.	\odot
5. Will his wish be fun?	\odot
6. Hit the nut with a bat.	\odot

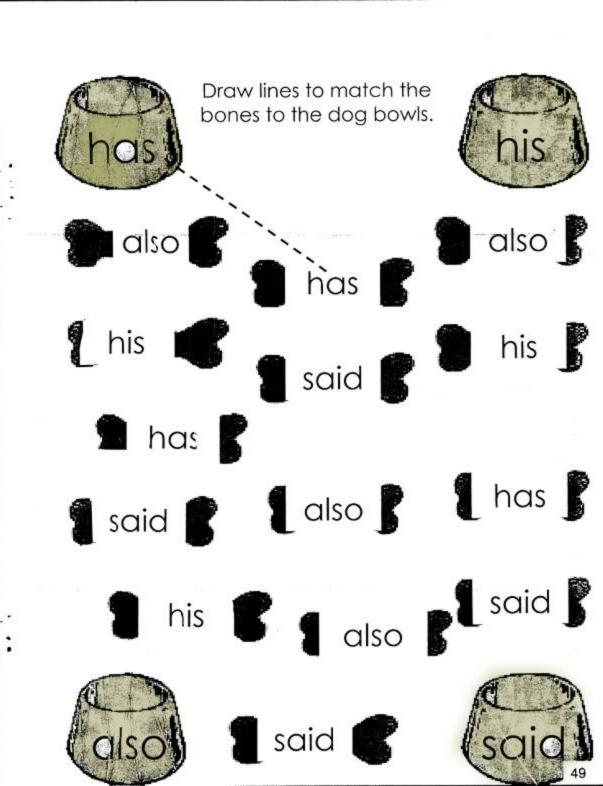


Practise writing this word.

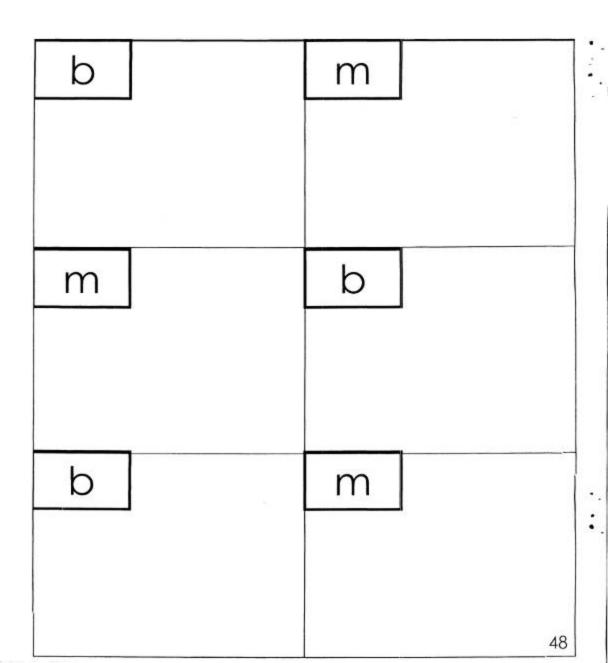
said

Write two words that rhyme with each of these word families.





In the boxes, draw a picture beginning with <u>b</u>or <u>m</u>.

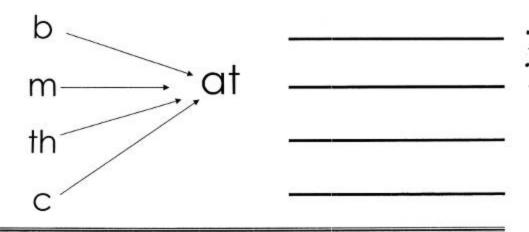


Fill in the blank with the correct word from the box below.			
ball	bat	runs	win
Mat hit t	he		
Sam is a	t		J.
Mat			C C
We	<u> </u>		


Practise writing this word.

his

Play with this word family to make new words. Write the new words on the lines.




Draw a line from the letter <u>b</u> to each picture that begins with the <u>b</u> sound. Colour the pictures that begin with the <u>b</u> sound.





Add the correct sound to complete the words below.




Write the word also into the blank to	į
complete the sentences below.	

Mat will be a bad man, _	
It will be fun to run,	
Will I see the bad men, _	 _?
Write three words that rhym	


۰.


۰.

Circle the pictures that begin with <u>b</u>.

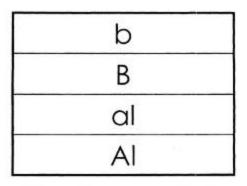


Draw three different things that begin with <u>b</u>.





Practise these new sounds.




Practise reading these new words.

bad	but
all	bat
wish	ball
well	

Tricky Words

also	his
said	has

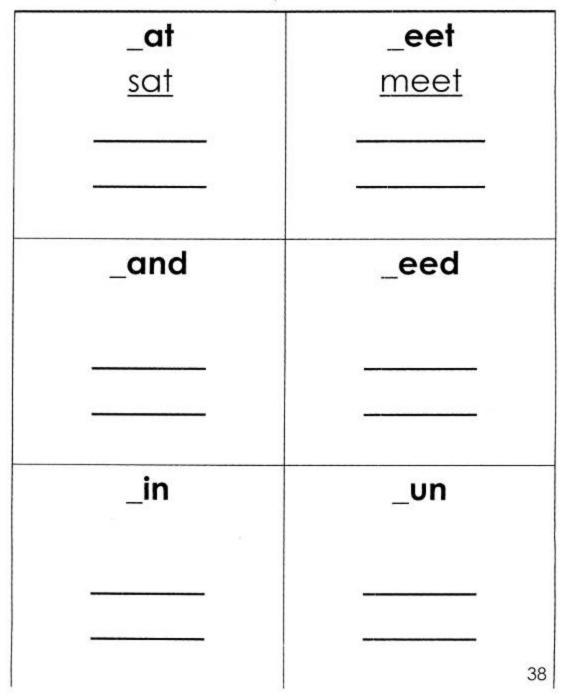
Unit 9 Set 2, books 17-21



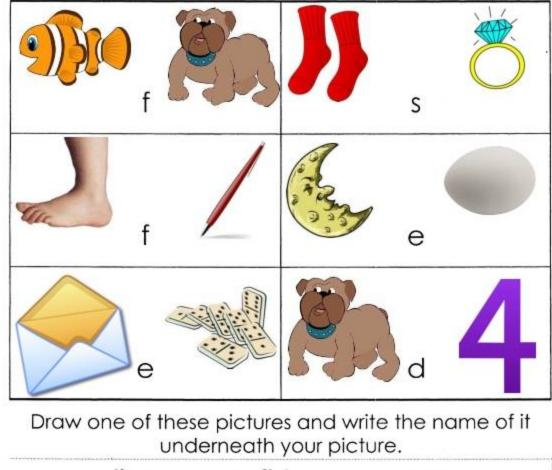
Colour the smiley face when you have read these sentences.

 Feel the shells and nuts. 	\odot
2. Who met Nell on that hill?	\odot
3. Fill the hands with fans.	\odot
4. Sam hits the hats to win!	\odot
5. A seed was on this weed.	\odot

Write 2 more words that rhyme with these word families.




Circle the picture that begins with each sound.



lips	fish	sun	
lips	11211	3011	


Choose the correct word from the box below to complete the sentences from the RALP Reader, 'Was it Wet?'




36

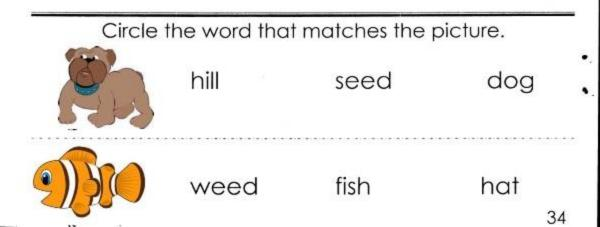
Add the correct sound in the space to complete each word.


iau



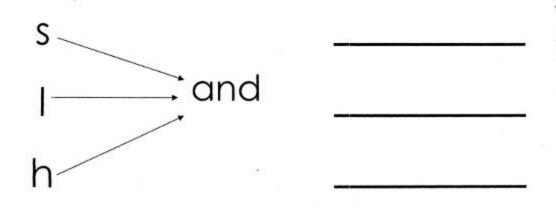
Draw a line from the picture to the sound that it begins with.





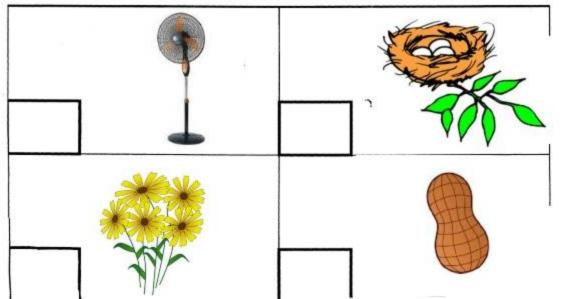


Practise your word families by making new words. Write the new words on the lines.




<u>f</u> or <u>n</u>?

Write the sound that each picture begins with in the box.

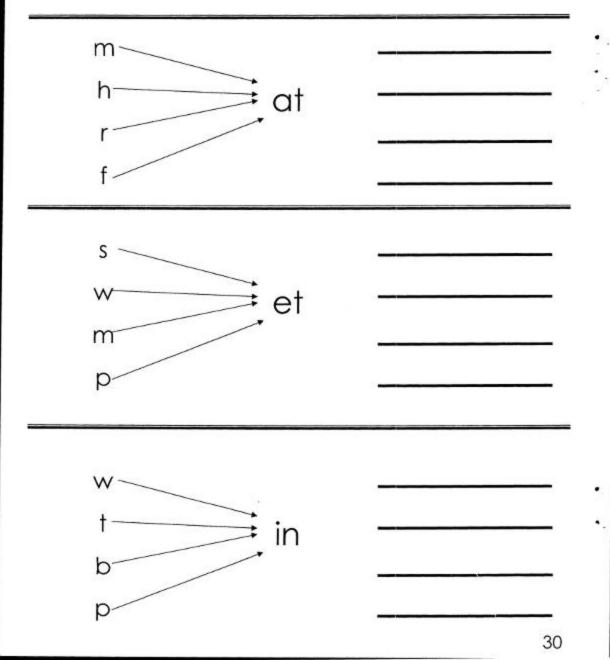


Write ee to complete the words below.




31

Practise these word families. Add different beginning sounds and write the new words on the lines.



Make the word mean more than one by adding an <u>s</u> to the end of the word.



Colour the smiley face when you have read these sentences.

1. That hat feels 'wet!	\odot
2. He sets the fish on the sard.	\odot
3. If not then, when?	\odot
4. The rat with the nut is fat	\odot
5. What if he sees them?	\odot

. •

Unit 8 Set 2, books 12-16



27

Practise reading these words.

. •

.•

•

nuts	hands	Tricky Words
hill	met	to
weed	hits	was into
hand	feel	with
seed	hit	
hats	fun	
shells		

۰. ٠. ۰. •